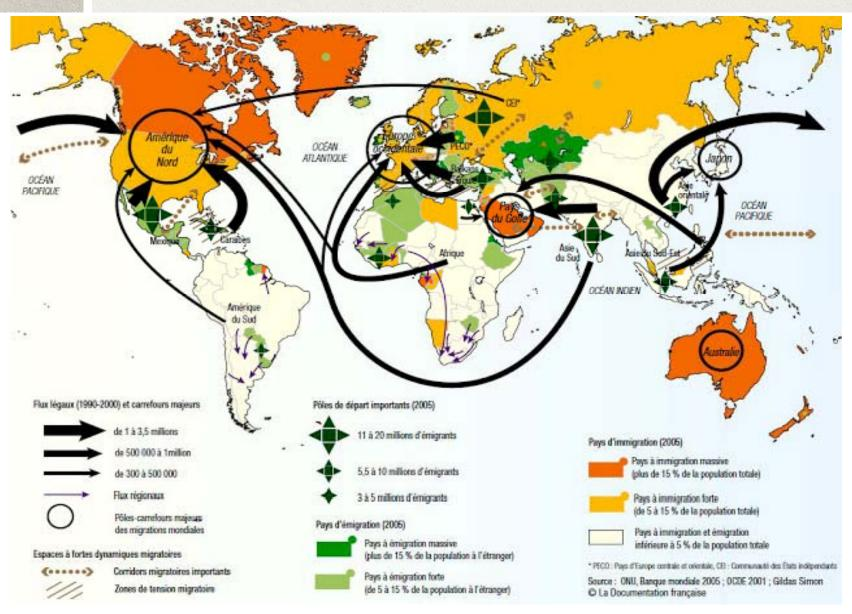


Urban Land Institute
UDMUC Purple

**April 10, 2014** 

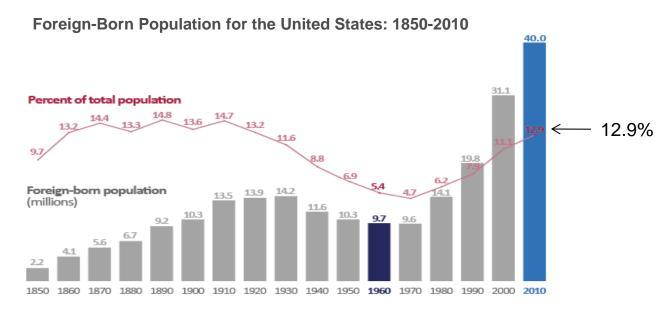
#### **OVERVIEW OF WORLD MIGRATION PATTERNS**



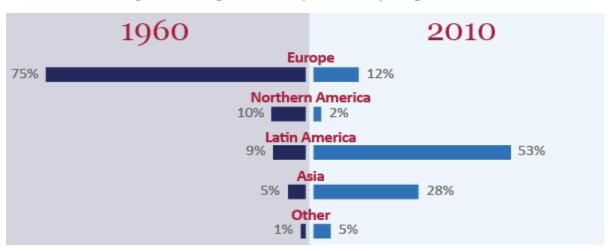
Source: World Bank ONU



# FOREIGN-BORN POPULATION IN U.S. CHANGE IN REGION OF BIRTH



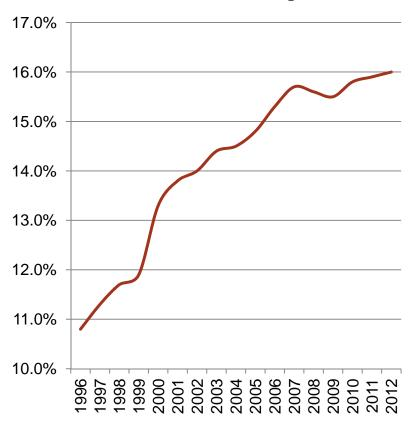
Change in Foreign-Born Population by Region of Birth



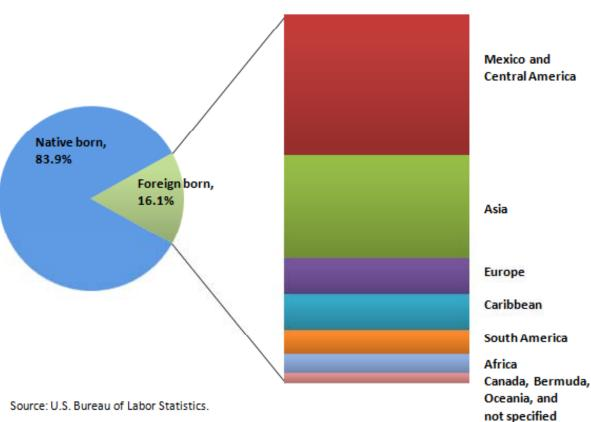
Source: U.S. Census Bureau

## FOREIGN-BORN LABOR EVEN LARGER PORTION OF U.S. LABOR FORCE

Percent of U.S. Labor Force that is Foreign-Born, 1996-2012 Annual Averages



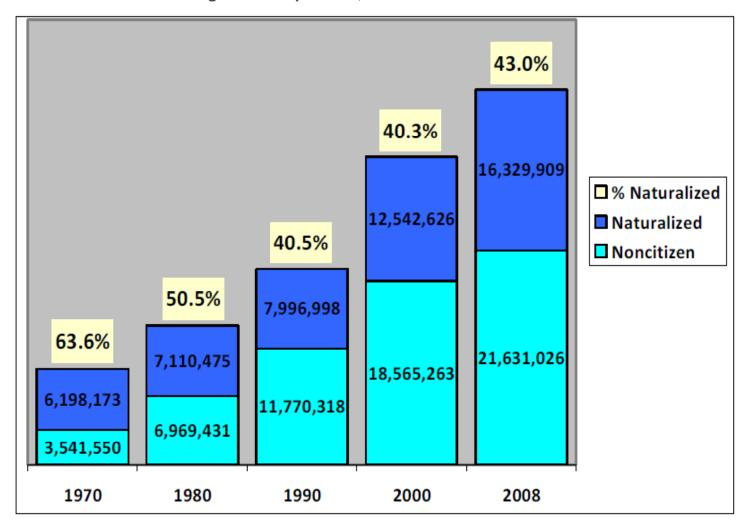




Source: U.S. Bureau of Labor Statistics

## NATURALIZED VERSUS NON-NATURALIZED POPULATION

Distribution of Foreign-Born Population; Naturalized vs. Non-Naturalized: 1970-2008

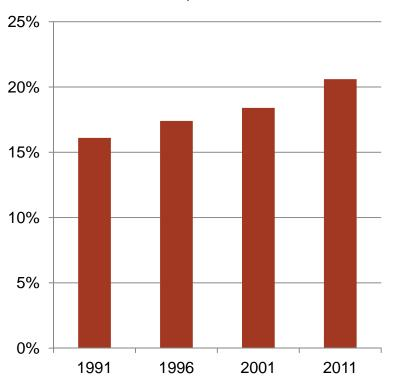


NOTE: Noncitizen and Naturalized Citizen are subsets of the Foreign-Born Population

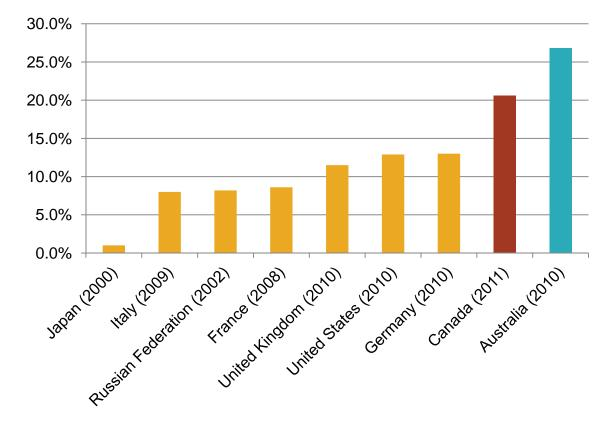
Source: U.S. Census

## CANADA – FOREIGN-BORN POPULATION HIGHEST AMONG G8 COUNTRIES AND GROWING

#### Proportion of Foreign-Born Population: Canada, 1992-2001



#### Foreign-Born Population as a Percentage of Total Population: G8 Countries and Australia



Source: Statistics Canada

#### U.S. - WHERE MIGRANTS ARE COMING FROM

Migrations Map: Where are migrants coming from? Where have migrants left? 3/25/2014 Migrations
Where are migrants
Where have migrant **Arrivals** Departures Click on the map or pick a country here: United States of America 8+1 1.4k United States of America Pop: 301.580.000 Mexico 9.336.719 1.454.705 **Philippines** Puerto Rico 1.443.013 Germany 1.241.903 1.037.360 India China 1.007.331 1.002.278 Viet Nam 945.084 Canada 888.280 Cuba El Salvador 827.739 Offline cache ready. You can now access the site without internet connection.

Visualization by @madewulf based on the Global Migrant Origin Database Version 4 (updated March 2007) - Learn more - Code on github

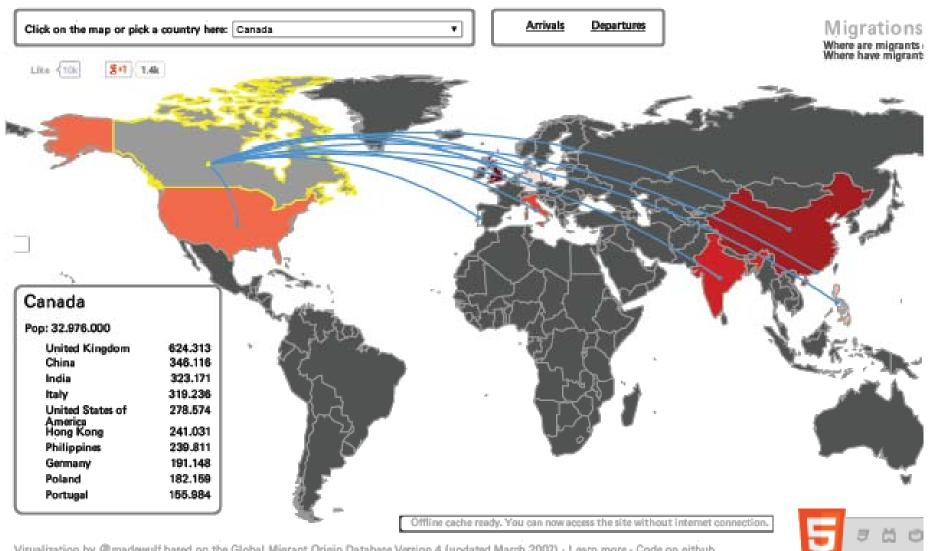
Source: MigrationMaps.com



#### **CANADA – WHERE MIGRANTS ARE COMING FROM**

3/25/2014

Migrations Map: Where are migrants coming from? Where have migrants left?



Visualization by @madewulf based on the Global Migrant Origin Database Version 4 (updated March 2007) - Learn more - Code on github

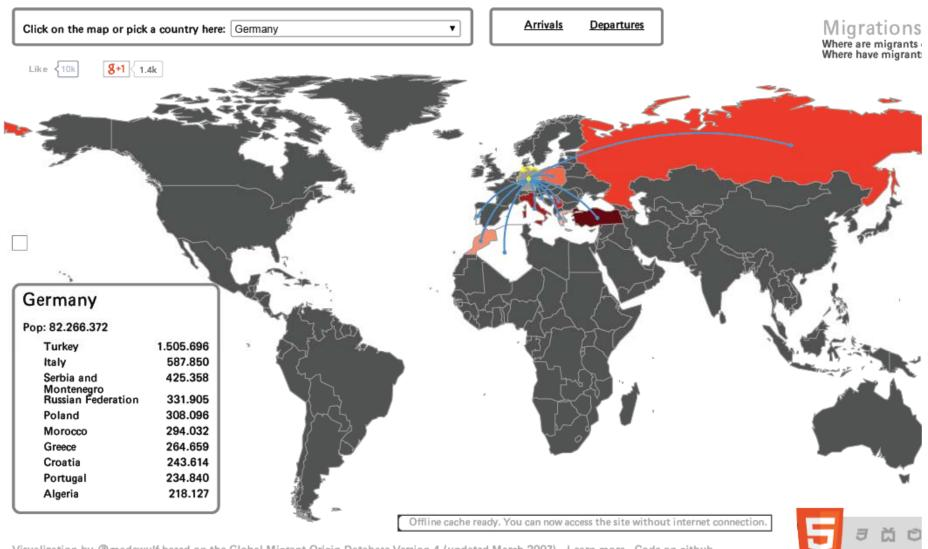
Source: MigrationMaps.com



#### **GERMANY – WHERE MIGRANTS ARE COMING FROM**

3/25/2014

Migrations Map: Where are migrants coming from? Where have migrants left?

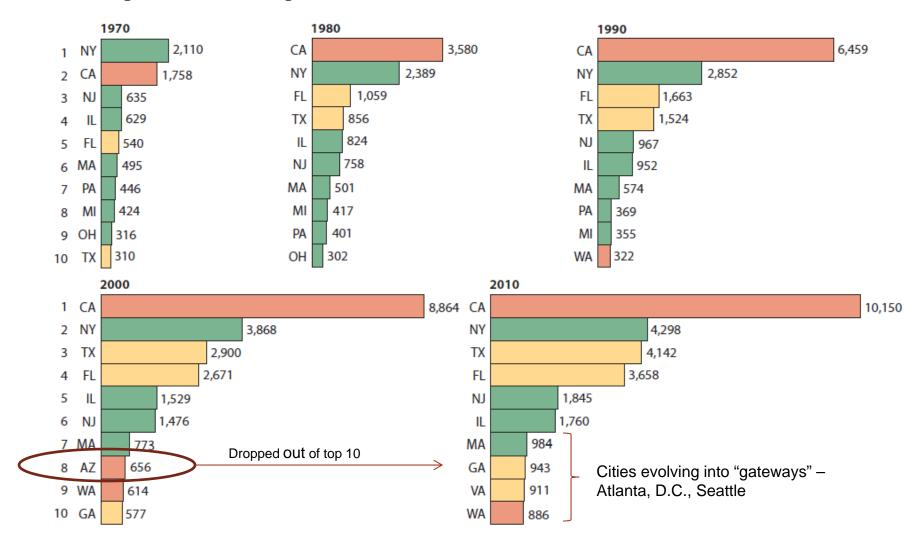


Visualization by @madewulf based on the Global Migrant Origin Database Version 4 (updated March 2007) - Learn more - Code on github

Source: MigrationMaps.com

## WHERE IS GLOBALIZATION ALREADY A FACT ON THE GROUND?

States with the Largest Number of Foreign-Born Residents, 1970-2010

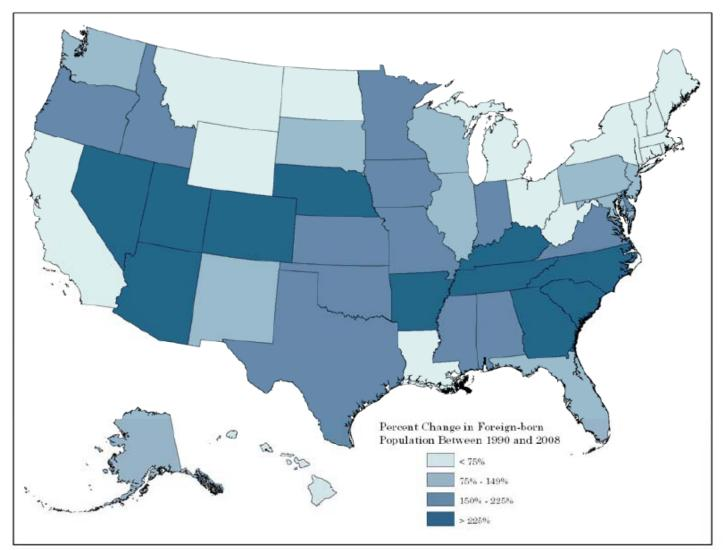


Source: U.S. Census, Campbell Griffin



## AND WHERE IS THE MIX OF POPULATION CHANGING THE MOST SIGNIFICANTLY?

Percent Change in Foreign-Born Population, 1990-2008



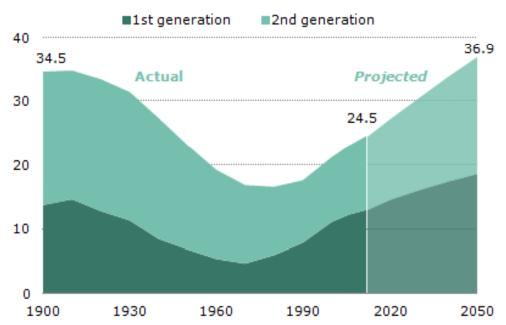
Source: CRS presentation of 2008 American Community Survey and 1990 Decennial Census data

# 1<sup>ST</sup> AND 2<sup>ND</sup> GEN IMMIGRANTS WILL MAKE UP VIRTUALLY ALL OF U.S. POPULATION GROWTH

- Nearly all (93%) of the growth of the nation's working-age population between now and 2050 will be accounted for by immigrants and their U.S.-born children.
- Latinos and Asian Americans comprise 70% of today's adult immigrants and 50% of today's adult second generation.

#### First- and Second-Generation Share of the Population, Actual and Projected, 1900-2050

%

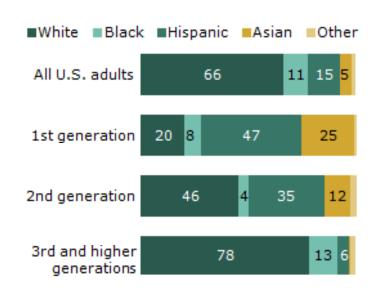


Notes: Based on total population, including children and adults.

Source: Pew Research Center

#### Immigrant Adult Generation by Race and Ethnicity

%



Notes: Asians include Hispanics; all other races include non-Hispanics only. Data values for other race are not shown.

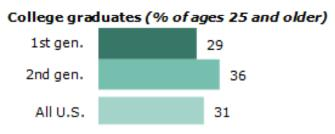
#### IS THE "AMERICAN DREAM" STILL A REALITY?

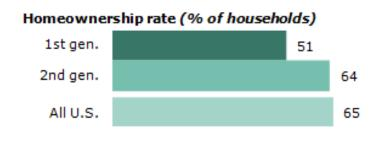
• Second generation adults have comparable household incomes, home ownership rates, and higher levels of secondary education than the nation overall.

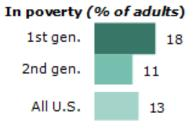
#### Comparing Immigrants, the Second Generation and All U.S. Adults

(1st generation refers to immigrants)









Source: Pew Research Center

#### NEW GLOBALISM IN ACTION – BLOSSOM PLAZA; LOS ANGELES



Source: Forest City Enterprises

# NEW GLOBALISM IN ACTION – MERCADO DEL BARRIO; SAN DIEGO





Source: Shea Properties

# NEW GLOBALISM IN ACTION – FAENA HOUSE, MIAMI BEACH





Source: Faena Website

### RCLO

#### **QUESTIONS FOR DISCUSSION**

- 1. What are you doing differently with your business to respond to "globalized" real estate markets in the U.S.?
- 2. What does America look like in 25 years? "Melting Pot" or "Multi-Cultural Mecca"?
- 3. What immigration policy supports mixed-use real estate?

#### **Adam Ducker**

Managing Director

Phone: (240) 644-0980

aducker@rclco.com

#### **RCLCO**

7200 Wisconsin Avenue

11<sup>th</sup> Floor

Bethesda, MD 20814

Phone: (240) 644-1300

Fax: (240) 644-1311

www.rclco.com